### UNITED STATES SECURITIES AND EXCHANGE COMMISSION

Washington, D.C. 20549

### FORM 8-K

CURRENT REPORT Pursuant to Section 13 or 15(d) of the Securities Exchange Act of 1934

Date of Report (Date of earliest event reported): February 24, 2022

### **COLLEGIUM PHARMACEUTICAL, INC.**

(Exact name of registrant as specified in its charter)

001-37372 (Commission File Number) 03-0416362 (IRS Employer Identification No.) 02072 (Zip Code)

100 Technology Center Drive Suite 300 Stoughton, MA (Address of principal executive offices)

Virginia (State or other jurisdiction of incorporation)

Registrant's telephone number, including area code: (781) 713-3699

(Former name or former address, if changed since last report.)

Check the appropriate box below if the Form 8-K filing is intended to simultaneously satisfy the filing obligation of the registrant under any of the following provisions (see General Instruction A.2. below):

□ Written communications pursuant to Rule 425 under the Securities Act (17 CFR 230.425)

□ Soliciting material pursuant to Rule 14a-12 under the Exchange Act (17 CFR 240.14a-12)

□ Pre-commencement communications pursuant to Rule 14d-2(b) under the Exchange Act (17 CFR 240.14d-2(b))

□ Pre-commencement communications pursuant to Rule 13e-4(c) under the Exchange Act (17 CFR 240.13e-4(c))

Securities registered pursuant to Section 12(b) of the Act:

Title of each class Common stock, par value \$0.001 per share Trading Symbol(s) COLL Name of each exchange on which registered The NASDAQ Global Select Market

Indicate by check mark whether the registrant is an emerging growth company as defined in Rule 405 of the Securities Act of 1933 (§230.405 of this chapter) or Rule 12b-2 of the Securities Exchange Act of 1934 (§240.12b-2 of this chapter).

Emerging growth company  $\Box$ 

If an emerging growth company, indicate by check mark if the registrant has elected not to use the extended transition period for complying with any new or revised financial accounting standards provided pursuant to Section 13(a) of the Exchange Act.

#### Item 2.02 Results of Operations and Financial Condition.

On February 24, 2022, Collegium Pharmaceutical, Inc. issued a press release announcing its financial results for the quarterly period and fiscal year ended December 31, 2021. The full text of the press release issued in connection with the announcement is attached hereto as Exhibit 99.1 and is being furnished, not filed, under Item 2.02 of this Current Report on Form 8-K.

Item 9.01 (d) Exhibits Financial Statements and Exhibits.

Exhibit	
No.	Description
99.1	Press Release, dated February 24, 2022
99.2	Earnings Report
104	Cover Page Interactive Data File (embedded within the Inline XBRL document)

### SIGNATURES

Pursuant to the requirements of the Securities Exchange Act of 1934, the registrant has duly caused this report to be signed on its behalf by the undersigned hereunto duly authorized.

Collegium Pharmaceutical, Inc.

By:

/s/ Colleen Tupper Colleen Tupper Executive Vice President and Chief Financial Officer

Dated: February 24, 2022





#### Collegium Reports Fourth Quarter and Full-Year 2021 Financial Results

- BDSI Acquisition Expected to Close Late Q1 2022 -

– 2022 Revenue Guidance of \$315-\$330 Million, Growth Driven by Xtampza ER –

### - Full-Year Net Income of \$71.5 Million and Full-Year Adjusted EBITDA of \$118.3 million -

- Cash Balance of \$186.4 Million -

#### - Conference Call Scheduled for Today at 4:30 p.m. ET -

STOUGHTON, Mass., February 24, 2022 -- Collegium Pharmaceutical, Inc. (Nasdaq: COLL) today reported its financial results for the fourth quarter and full-year 2021 and provided a corporate update.

"We strengthened the fundamentals of our pain portfolio in the face of challenging market dynamics throughout 2021, achieved key operational objectives, and completed a restructuring that positions Collegium to embark upon a period of growth and value creation," said Joe Ciaffoni, President and Chief Executive Officer of Collegium. "2022 is a pivotal year for the Company. We are laser focused on two critical priorities: the renegotiation of Xtampza® ER contracts and the diversification of the business through acquisitions. The proposed acquisition of BDSI is strategically and financially transformative, and we believe it will propel Collegium Pharmaceutical to the next level.

"We exited 2021 in a strong financial position," said Colleen Tupper, Chief Financial Officer of Collegium. "The Company generated robust operating cash flows, returned \$42.9 million to shareholders through our share repurchase program, and paid down \$50 million in debt. 2022 is off to an encouraging start and, upon closing, we expect the acquisition of BDSI to diversify the Company's revenue drivers and accelerate cash flows. The acquisition will be immediately and highly accretive, driven by identified synergies of at least \$75 million."

#### **Business Highlights for 2021**

- Achieved the largest market share increase for Xtampza ER since its first full year of launch, with an exit share of 33% of the oxycodone extended-release market, an 8-percentage point increase versus 2020.
- Leveraged our cost structure by containing the increase in GAAP operating expense to less than 10%. When GAAP operating expenses are adjusted for stock-based compensation, restructuring, and litigation, the adjusted operating expenses were flat versus 2020.
- Executed a corporate restructuring in the fourth quarter of 2021, positioning the Company to maximize the potential of its portfolio and to efficiently absorb a commercial stage, high-synergy acquisition.
- Transitioned to a dedicated manufacturing suite for Xtampza ER and filed a Prior Approval Supplement for an alternate Nucynta® ER manufacturing site in December 2021. We expect transition of supply and benefit to cost of production to begin in the second half of 2022 and expect to realize full cost savings in 2023. Returned \$42.9 million to shareholders through share repurchase and repaid \$50.0 million of debt.
- Announced settlement framework to resolve pending opioid litigation.
- Received recognition of our strong corporate culture through the Boston Globe Top Places to Work and National Top Workplaces awards.

#### 2021 Revenue Adjustment

Provisions for product returns are based on product-level returns rates, recent in-process returns claims, as well as relevant market events and other factors. The Company's returns policy, for compliance and financial reporting purposes, requires that product is physically returned within an 18-month window beginning 6 months prior to expiration and up until 12 months after expiration

During the year ended December 31, 2021, there were unprecedented and significant disruptions in the processing of product returns. Specifically, the Company's wholesaler customers, via the third-party returns processor that they directly and indirectly engage to process the majority of the Company's product returns, failed to return products to the Company timely in the ordinary course. Due to

the failure of the customers and their vendor to return products timely, the Company did not physically receive returned products corresponding to a significant majority of the returns claimed and could not validate or finalize customer return claims, nor determine if the return was or would be eligible for refund upon the physical return. The value of actual returned product during the year ended December 31, 2021, represented less than 20% of the value of product returns claimed for that period. The lack of timely processing of requested product returns obscures information related to the validation of product returns and increases uncertainty related to the actual volume of product that will be physically returned and credited in accordance with the Company's returns policy.

In addition, the delay in processing returns resulted in a significant portion of the returns claimed not being physically returned within the time period required by the Company's returns policy, thereby rendering them ineligible for credit. The Company has engaged with its customers to collect amounts due for unprocessed return claims that are not eligible for refund due to the expiration of the return rights, and expects to pursue such collections vigorously, inclusive of litigation if necessary

During the fourth quarter, after significant and sustained efforts with customers to resolve the unprocessed return claims, the Company formally denied a significant portion of these claims under the Company's return policy and also concluded that the returns rate had increased. Although the Company has denied and expects to continue to deny credit for product returns that are not in accordance with its return policy, uncertainty exists related to the ultimate resolution of these claims.

As a result of this uncertainty, as well as the impact of unprocessed claims on estimates of future returns, the Company recorded an adjustment to reduce product revenue, net of \$38.3 million.

### Financial Results for the Fourth Ouarter Ended December 31, 2021

- Total net product revenues were \$27.4 million for the quarter ended December 31, 2021 (the "2021 Quarter"), compared to \$76.3 million for the quarter ended December 31, 2020 (the "2020 Quarter").
- Total net product revenues in the 2021 Quarter include a \$38.3 million product revenue adjustment related to returns adjustments as described above. Xtampza ER net product revenues were \$5.3 million for the 2021 Quarter, which includes returns adjustments of \$13.8 million as described above. in the 2020 Quarter.
- Nucynta franchise net product revenues were \$22.1 million for the 2021 Quarter, which includes returns adjustments of \$24.5 million as described above. Nucynta franchise net product revenues were \$45.5 million for the 2020 guarter
- GAAP operating expenses were \$32.8 million for the 2021 Quarter, compared to \$29.3 million for the 2020 quarter. Adjusted operating expenses, which exclude stock-based compensation of \$4.9 million, restructuring expenses of \$4.6 million, and litigation settlements of \$2.9 million, were \$20.4 million for the 2021 Quarter, compared to \$23.1 million for the 2020 Quarter. .
- Net loss for the 2021 Quarter was (\$25.0) million, or (\$0.73) loss per share (basic and diluted), compared to net income of \$7.0 million, or \$0.20 earnings per share (basic and diluted), for the 2020 Quarter. Net loss for the 2021 Quarter and net income for the 2020 Quarter included stock-based compensation expense of \$4.9 million and \$6.2 million, respectively. •
- Adjusted EBITDA for the 2021 Quarter was (\$4.5) million, compared to \$38.3 million for the 2020 Quarter.

#### Full-Year 2021 Financial Highlights

- Total net product revenues were \$276.9 million for the year ended December 31, 2021 (the "FY 2021"), compared to \$310.0 million for the year ended December 31, 2020 (the "FY 2020"). Total net product revenues in FY 2021 include a \$38.3 million product revenue adjustment related to returns adjustments. Xtampza ER net product revenues were \$103.7 million for FY 2021, which includes a \$13.8 million product revenue adjustment related to returns adjustments.
- \$128.0 million for FY 2020.
- Nucynta franchise net revenues were \$173.2 million for FY 2021, which includes a \$24.5 million adjustment related to returns adjustments. Nucynta franchise net revenues were \$182.0 million for FY 2020 •
- GAAP operating expenses were \$133.0 million for FY 2021, compared to \$123.6 million for FY 2020. Adjusted operating expenses, which exclude stock-based compensation of \$24.3 million, restructuring expenses of \$4.6 million, and litigation settlements of \$2.9 million, were \$101.2 million for FY 2021, compared to \$101.7 million for FY 2020.
- •
- Net income was \$71.5 million, or \$2.05 earnings per share (basic) and \$1.86 earnings per share (diluted), for FY 2021, compared to net income of \$26.8 million, or \$0.78 earnings per share (basic) and \$0.76 earnings per share (diluted), for FY 2020. Net income included stock-based compensation expense of \$24.3 million and \$21.9 million for FY 2021 and FY 2020, respectively.
- Adjusted EBITDA for FY 2021 was \$118.3 million, compared to \$139.7 million for FY 2020. The Company exited FY 2021 with a cash balance of \$186.4 million.

#### Financial Guidance for 2022

Total revenues are expected in the range of \$315 million to \$330 million

The Company expects to provide a more detailed outlook for 2022 after the closing of the Company's acquisition of BioDelivery Sciences International, Inc. ("BDSI"), which is expected to occur late in the first quarter of 2022, subject to the satisfaction of customary closing conditions.

### **Conference Call Information**

The Company will host a conference call and live audio webcast on Thursday, February 24, 2022, at 4:30 p.m. Eastern Time. To access the conference call, please dial (877) 407-8037 (U.S.) or (201) 689-8037 (International) and reference the "Collegium Q4 2021 Earnings Call." An audio webcast will be accessible from the Investors section of the Company's website: www.collegiumpharma.com. The webcast will be available for replay on the Company's website approximately two hours after the event.

#### About Collegium Pharmaceutical, Inc.

Collegium is a diversified, specialty pharmaceutical company committed to improving the lives of people living with serious medical conditions. Collegium's headquarters are located in Stoughton, Massachusetts. For more information, please visit the Company's website at www.collegiumpharma.com.

### Non-GAAP Financial Measures

To supplement our financial results presented on a GAAP basis, we have included information about certain non-GAAP financial measures such as adjusted EBITDA and adjusted operating expenses. We use these non-GAAP financial measures to understand, manage and evaluate our business as we believe they provide additional information on the performance of our business. We believe that the presentation of these non-GAAP financial measures, taken in conjunction with our results under GAAP, provide analysts, investors, lenders and other third parties insight into our view and assessment of our ongoing operating performance. In addition, we believe that the presentation of these non-GAAP financial measures, when viewed with our results under GAAP and the accompanying reconciliations, provide supplementary information that may be useful to analysts, investors, lenders, and other third parties in assessing our performance and results from period to period. We report these non-GAAP financial measures to portray the results of our operations prior to considering certain income statement elements. These non-GAAP financial measures should be considered in addition to, and not as a substitute for, or superior to, net income or other financial measures calculated in accordance with GAAP.

Adjusted EBITDA is a non-GAAP financial measure that represents GAAP net income adjusted to exclude interest expense, interest income, the benefit from or provision for income taxes, depreciation, amortization, stock-based compensation, restructuring expenses, and litigation settlements. Adjusted EBITDA, as used by us, may be calculated differently from, and therefore may not be comparable to, similarly titled measures used by other companies.

There are several limitations related to the use of adjusted EBITDA rather than net income, which is the nearest GAAP equivalent, such as:

- adjusted EBITDA excludes depreciation and amortization, and, although these are non-cash expenses, the assets being depreciated or amortized may have to be replaced in the future, the cash requirements for which are not reflected in adjusted EBITDA;
- we exclude stock-based compensation expense from adjusted EBITDA although (a) it has been, and will continue to be for the foreseeable future, a significant recurring expense for our business and an important part of our compensation strategy and (b) if we did not pay out a portion of our compensation in the form of stock-based compensation, the cash salary expense included in operating expenses would be higher, which would affect our cash position;
- adjusted EBITDA does not reflect changes in, or cash requirements for, working capital needs;
- adjusted EBITDA does not reflect the benefit from or provision for income taxes or the cash requirements to pay taxes;
- adjusted EBITDA does not reflect historical cash expenditures or future requirements for capital expenditures or contractual commitments; we exclude restructuring expenses from adjusted EBITDA. Restructuring expenses primarily include employee severance and contract termination costs. The amount and/or frequency of these restructuring expenses are not part of our underlying business; and we exclude litigation settlements from adjusted EBITDA, as well as any applicable income items or credit adjustments due to subsequent changes in estimates. This does not include our legal fees to
- defend claims, which are expensed as incurred.

Adjusted operating expenses is a non-GAAP financial measure that represents GAAP operating expenses adjusted to exclude stock-based compensation expense, restructuring, and litigation settlements.

### Forward-Looking Statements

This press release contains forward-looking statements within the meaning of The Private Securities Litigation Reform Act of 1995. We may, in some cases, use terms such as "predicts," "forecasts," "believes," "potential," "proposed," "continue," "estimates," "anticipates," "expects," "plans," "intends," "may," "could," "might," "should" or other words that convey uncertainty of future events or outcomes to identify these forward-looking statements. Examples of forward-looking statements contained in this press release include, among others, statements related to the acquisition of BioDelivery Sciences International, Inc. ("BDSI") and the anticipated timing and benefits thereof, our strategy, plans, objectives, expectations (financial or otherwise) and intentions, future financial results and growth potential, potential synergies, anticipated product portfolio, development programs, patent terms and other statements that are not historical facts. Such statements are subject to numerous important factors, risks and uncertainties that may cause actual events or results, performance, or achievements to differ materially from the company's current expectations. Actual results may differ materially from management's expectations and such forward-looking statements in this press release could be affected as a result of various important factors, including risks relating to, among others: risks related to our ability to complete the transaction on the proposed terms and schedule or at all; whether the tender offer conditions will be satisfied, including whether sufficient stockholders of BDSI tender their shares in the transaction; the outcome of legal proceedings that may be instituted against BDSI and/or others relating to the transaction; the failure (or delay) to receive the required regulatory approvals relating to the transaction; the possibility that competing offers will be made; risks related to the ability to realize the anticipated benefits of the proposed acquisition, including the possibility that the expected benefits from the acquisition will not be realized or will not be realized within the expected time period; the risk that the businesses will not be integrated successfully; disruption from the transaction making it more difficult to maintain business and operational relationships; negative effects of this announcement or the consummation of the proposed acquisition on the market price of our common stock and/or operati results; significant transaction costs; unknown liabilities; the risk of litigation and/or regulatory actions related to the proposed acquisition; risks related to future opportunities and plans for BDSI and its products, including uncertainty of the expected financial performance of BDSI and its products; the impact of the COVID-19 pandemic on our ability to conduct our business, reach our customers, and supply the market with our products; our ability to commercialize and grow sales of our products; our ability to manage our relationships with licensors; the success of competing products that are or become available; our ability to obtain and maintain regulatory approval of our products and any product candidates, and any related restrictions, limitations, and/or warnings in the label of an approved product; the size of the markets for our products and product candidates, and our ability to service those markets; our ability to obtain reimbursement and third-party payor contracts for our products; the rate and degree of market acceptance of our products and product candidates; the costs of commercialization activities, including marketing, sales and distribution; changing market conditions for our products; the outcome of any patent infringement, opioid-related or other litigation that may be brought by or against us, including litigation with Purdue Pharma, L.P.; the outcome of any governmental investigation related to our business; our ability to secure adequate supplies of active pharmaceutical ingredient for each of our products and manufacture adequate supplies of commercially saleable inventory; our ability to obtain funding for our operations and business development; regulatory developments in the U.S.; our expectations regarding our ability to obtain and maintain sufficient intellectual property protection for our products; our ability to comply with stringent U.S. and foreign government regulation in the manufacture of pharmaceutical products, including U.S. Drug Enforcement Agency, or DEA, compliance; our customer concentration; and the accuracy of our estimates regarding expenses, revenue, capital requirements and need for additional financing. These and other risks are described under the heading "Risk Factors" in our and BDSI's Annual Reports on Form 10-K and Quarterly Reports on Form 10-Q and other filings with the SEC. Any forward-looking statements that we make in this press release speak only as of the date of this press release. We assume no obligation to update our forward-looking statements whether as a result of new information, future events or otherwise, after the date of this press release

### Contact:

Alex Dasalla Head of Investor Relations and Corporate Communications adasalla@collegiumpharma.com

### Unaudited Selected Consolidated Balance Sheet Information (in thousands)

	December	31,	December 31,			
	2021			2020		
Cash and cash equivalents	\$	186,426	\$	174,116		
Accounts receivable, net		105,844		83,320		
Inventory		17,394		15,614		
Prepaid expenses and other current assets		5,879		4,838		
Property and equipment, net		19,491		18,988		
Operating lease assets		7,644		8,391		
Intangible asset, net		268,723		335,904		
Restricted cash		2,547		2,547		
Deferred tax assets		78,042		—		
Other noncurrent assets		87		123		
Total assets	\$	692,077	\$	643,841		
Accounts payable and accrued expenses		33,403		34,672		
Accrued rebates, returns and discounts		196,996		156,554		
Term notes payable		110,019		157,514		
Convertible senior notes		139,966		99,575		
Operating lease liabilities		8,765		9,495		
Shareholders' equity		202,928		186,031		
Total liabilities and stockholders' equity	\$	692,077	\$	643,841		

### Unaudited Condensed Statements of Operations (in thousands, except share and per share amounts)

	Three months en	ded Decem	ber 31,	Year ended December 31,				
	 2021		2020		2021		2020	
Product revenues, net	\$ 27,362	\$	76,271	\$	276,868	\$	310,016	
Cost of product revenues								
Cost of product revenues (excluding intangible asset amortization)	11,900		15,184		59,070		69,500	
Intangible asset amortization	16,795		16,795		67,181		60,680	
Total cost of products revenues	 28,695		31,979		126,251		130,180	
Gross profit	 (1,333)		44,292		150,617		179,836	
Operating expenses								
Research and development	1,609		2,472		9,451		9,772	
Selling, general and administrative	26,602		26,824		118,960		113,832	
Restructuring	4,578		_		4,578		_	
Total operating expenses	32,789		29,296		132,989		123,604	
(Loss) income from operations	(34,122)		14,996		17,628		56,232	
Interest expense	(4,757)		(7,737)		(21,014)		(28,882)	
Interest income	3		3		12		232	
(Loss) income before income taxes	 (38,876)		7,262		(3,374)		27,582	
(Benefit from) Provision for income taxes	(13,842)		304		(74,891)		830	
Net (loss) income	\$ (25,034)	\$	6,958	\$	71,517	\$	26,752	
(Loss) earnings per share — basic	\$ (0.73)	\$	0.20	\$	2.05	\$	0.78	
Weighted-average shares — basic	34,123,309		34,592,277	_	34,936,817	_	34,407,959	
(Loss) earnings per share — diluted	\$ (0.73)	\$	0.20	\$	1.86	\$	0.76	
Weighted-average shares — diluted	 34,123,309		35,417,623		41,045,805		35,151,353	

## Reconciliation of GAAP Net Income to Adjusted EBITDA (in thousands) (unaudited)

	Three months ended De	ecember 31,	Year ended D	ecember 31,	
	 2021	2020	2021		2020
GAAP net (loss) income	\$ (25,034) \$	6,958	\$ 71,517	\$	26,752
Adjustments:					
Interest expense	4,757	7,737	21,014		28,882
Interest income	(3)	(3)	(12)		(232)
Provision for (benefit from) income taxes	(13,842)	304	(74,891)		830
Depreciation	424	281	1,736		870
Amortization	16,795	16,795	67,181		60,680
Stock-based compensation expense	4,912	6,210	24,255		21,910
Restructuring	4,578	_	4,578		_
Litigation settlements	2,935	_	2,935		_
Total adjustments	\$ 20,556 \$	31,324	\$ 46,796	\$	112,940
Adjusted EBITDA	\$ (4,478) \$	38,282	\$ 118,313	\$	139,692

### Reconciliation of GAAP Operating Expenses to Adjusted Operating Expenses (in thousands)

(unaudited)	
-------------	--

	Three months ended December 31,					Year ended I	December	ember 31,		
		2021		2020		2021		2020		
GAAP Operating expenses	\$	32,789	\$	29,296	\$	132,989	\$	123,604		
Adjustments:										
Stock-based compensation		4,912		6,210		24,255		21,910		
Restructuring		4,578		_		4,578		_		
Litigation settlements		2,935		—		2,935		—		
Total adjustments		12,425		6,210		31,768		21,910		
Adjusted operating expenses	\$	20,364	\$	23,086	\$	101,221	\$	101,694		



#### Forward-Looking Statements

This presentation contains forward-looking statements within the meaning of The Private Securities Litigation Reform Act of 1995. We may, in some cases, use terms such as "predicts," "forecasts," "believes," "potential," "proposed, "continue," "estimates," "anticipates," "en-"plans," "Intends," "may," "could, "-might," "should" or other words that convey uncertainty of future events or outcomes to identify these forward-looking statements. Examples of forward-looking statements contained in this presentation include, among others, statement to the acquisition of BioPelivery Sciences International, Inc. ("BDSI") and the expected synergies, anticipated timing and benefits thereof, our strategy, plans, objectives, expectations (financial or otherwise) and internations, future financial results and growth potential, potenti synergies, anticipated producty portfolio, development programs, patent terms and other statements that are not historical facts. Such statements har subject to numerous important factors, insks and uncertainties that may differ materially from mangement's expectations and such forward-looking statements in this presentation could be affected as a result to for arous important factors, including risks relating to, others: risks related to our subjity to complete the transaction on the proposed terms and schedule or at all whether the thender offer conditions will be satisfied, including whether sufficient to schedules of satismity to complete the transaction, the dottoore of legal pro-that may be instituted against BDSI and/or others relating to the transaction, the failure (or delay) to receive the required regulatory approvals relating to the transaction, including the possibility that the period; the risk that the beingerated stocessfully, disruption for transaction making it more difficult to maintain business and operational relationships metal the comparison of the proposed acquisition, including the possibility that the expected financial performance or act unsaccion making it more diff pandemic on our ability to conduct our business, reach our customers, and supply the market with our products; our ability to commercialize and grow sales of our products; our ability to manage our relationships with licensors; the success of competing products that are or pandemic on our ability to conduct our business, reach our customers, and supply the market with our products; our ability to commercialize and grow sales of our products our ability to obtain and maintain regulatory approval of our products and any related restrictions, imitalizes, and/or warnings in the label of an approved product; the size of the markets for our products and any related restrictions, imitalizes and grow sales of our products and any related restrictions, imitalizes, and/or warnings in the label of an approved product; the size of the markets for our products and any related restrictions, imitalizes, and/or warnings in the label of an approved product; the size of the market for our products; the rate and degree of market acceptance of our products and product candidates, and or size of the market size of the market program and related restrictions, including if graving market conditions for our products; the outcome of any government, opioid-related or other fitigation that may be brought by or against us, including litigation with Purdue Pharma, LP; the outcome of any government regulatory approxects and nanufacture adequate supplies of active programs and maintain sufficient intellectual property protection for our products; our ability to ostain and maintain sufficient intellectual property protection for our products; our ability to comply with stringent US. and foreign government regulatory developments in the sccuracy of our estimates regarding expenses, revenue, capital requirements and need for additional financing. These and other risks are described under the heading. "Risk Factors" in our and BDS' s Annual Reports on Form JO-Q and other Hings with the SC. Any forward-looking statements that we make in this presentation speak only as of the date of this presentation. We assume no obligation to update our forward-looking statements whether as a result of ne information, future events or otherwise, after the date of this presentation.

#### Non-GAAP Financial Measures

To supplement our financial results presented on a GAAP basis, we have included information about certain non-GAAP financial measures such as adjusted EBITDA and adjusted operating expenses. We use these non-GAAP financial measures as we believe they provide additional information on the performance of our business. We believe that the presentation of these non-GAAP financial measures, taken in conjunction with our results under GAAP, provide analysts, investors, lenders and other third part insight into our view and assessment of our ongoing operating performance. In addition, we believe that the presentation of these non-GAAP financial measures, when viewed with our results under GAAP and the accompanying reconciliations, provide supplementary informa may be useful to analysts, investors, lenders, and other third parties in assessing our performance and results from period Deve for these non-GAAP financial measures to portray the results of our operations prior to considering certain income statement element non-GAAP financial measures should be considered in addition to, and not as a substitute for, or superior to, net lincome or other financial measures calculated in accordance with GAAP.

Adjusted EBITDA is a non-GAAP financial measure that represents GAAP net income adjusted to exclude interest expense, interest income, the benefit from or provision for income taxes, depreciation, amortization, stock-based compensation, restructuring expenses, and litij settlements. Adjusted EBITDA is a non-GAAP financial measure that represents GAAP net income adjusted to exclude interest expense, and litij

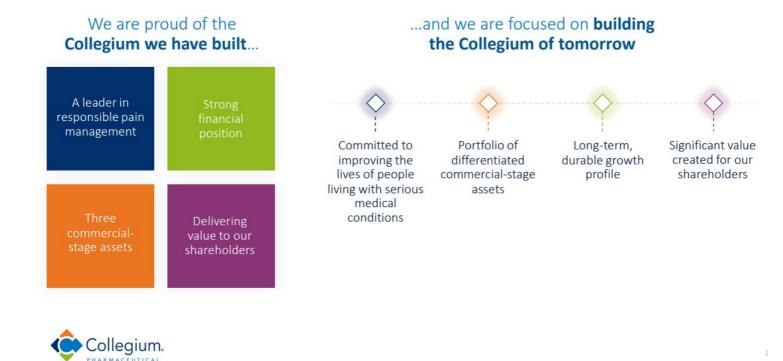
- There are several limitations related to the use of adjusted EBITDA rather than net income, which is the nearest GAAP equivalent, such as:

   adjusted EBITDA excludes depreciation and amortization, and, although these are non-cash expenses, the assets being depreciated or amortized may have to be replaced in the future, the cash requirements for which are not reflected in adjusted EBITDA;
   we exclude stock-based compensation expense from adjusted EBITDA although (a) it has been, and will continue to be for the foreseeable future, a significant recurring expense for our business and an important part of our compensation strategy and (b) if we did out a portion of our compensation in the form of stock-based compensation, the cash salary expense included in operating expenses would be higher, which would affect our cash position;
   adjusted EBITDA does not reflect the benefit from or provision for income taxes or the cash requirements for any taxes;
   adjusted EBITDA does not reflect the benefit from or provision for income taxes or the cash requirements for avail for any taxes;

- adjusted EBITDA does not reflect historical cash expenditures or inter cash expenditures or intercash expenditures or contractual commitments; we exclude restructuring expenses from adjusted EBITDA. Restructuring expenses primarily include employee severance and contract termination costs. The amount and/or frequency of these restructuring expenses are not part of our underlying business; and we exclude litigation settlements from adjusted EBITDA, as well as any applicable income items or credit adjustments due to subsequent changes in estimates. This does not include our legal fees to defend claims, which are expensed as incurred.

ting exp

### Building a Leading, Diversified Specialty Pharmaceutical Company



### 2022: A Pivotal Year for Collegium Pharmaceutical

### **CRITICAL PRIORITIES**

**XTAMPZA ER CONTRACT RENEGOTIATIONS** 



• Renegotiate XER Contracts (accounting for ~50% of total prescriptions)

 Manage Xtampza ER GtN to <65% (beginning in January 2023) **BUSINESS DEVELOPMENT ACQUISITIONS** 



 Diversify our portfolio through an accretive commercial-stage highsynergy acquisition

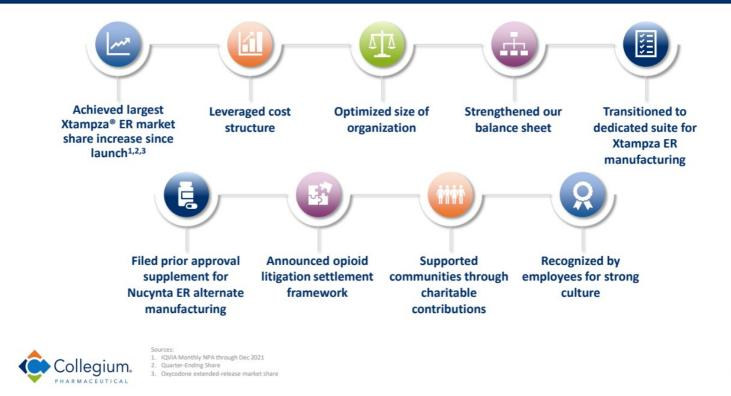


# BDSI Rationale: Strategically and Financially Transformative

Portfolio & Financial Diversification	<ul> <li>Doubles the number of commercial stage assets</li> <li>Expands Collegium portfolio of differentiated pain solutions</li> <li>Results in 2 durable growth drivers, 3 contributors to the top and bottom line, and a launch opportunity</li> <li>Establishes a foothold in neurology</li> </ul>
Immediate Synergies	<ul> <li>Aligns to the operational strengths and capabilities of our organization</li> <li>Leverages our core cost structure</li> <li>Allows for seamless integration</li> <li>Expected to achieve annual run rate synergies of at least \$75 million within 12 months post-closing</li> </ul>



### 2021: Many Important Accomplishments



1

# 2021 Challenges



RETURNS ADJUSTMENT



### The Path Forward



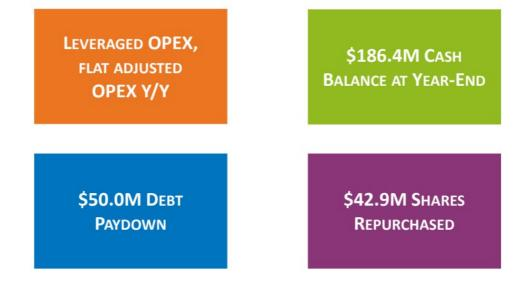
\$





Colleen Tupper, Executive Vice President & Chief Financial Officer

## FY21 Financial Highlights<sup>1,2</sup>



1(



Collegium. PHARMACEUTICAL This financial data was provided by Collegium Pharmaceutical, Inc., in its Form 10-K filed with the SEC February 24, 2022. Adjusted operating expenses exclude stock-based compensation, restructuring expenses, and litigation settlements.

## Returns Adjustment

SIGNIFICANT DISRUPTIONS IN THE PROCESSING OF RETURNS REDUCED REVENUE IN 2021 GOING FORWARD ESTIMATED 3.5% RETURNS RATE

11



### 2022 Financial Guidance


	TARGET <sup>1,2</sup>
Total Revenues	\$315 million - \$330 million

Expect to issue detailed combined company guidance following the anticipated close of the BDSI transaction

11



Guidance excludes the Impact from the proposed acquisition of BioDelivery Sciences
 This financial data was provided by Collegium Pharmaceutical, Inc. in its Press Release filed with the SEC on February 24, 2022.



### 2022: A Pivotal Year for Collegium Pharmaceutical

### **CRITICAL PRIORITIES**

**XTAMPZA ER CONTRACT RENEGOTIATIONS** 



• Renegotiate XER Contracts (accounting for ~50% of total prescriptions)

 Manage Xtampza ER GtN to <65% (beginning in January 2023)





 Diversify our portfolio through an accretive commercial-stage highsynergy acquisition

14



# **Non-GAAP** Reconciliations

### Collegium Pharmaceutical, Inc. Reconciliation of GAAP Net Income to Adjusted EBITDA (in thousands)

(in mousands (unaudited)

Three months end 2021	ded Dec	ember 31,		Years ended	Decem	ber, 31	
2021					2020		
		2020		2021			
(25,034)	\$	6,958	\$	71,517	\$	26,752	
4,757		7,737		21,014		28,882	
(3)		(3)		(12)		(232	
(13.842)		304		(74 801)		830	
(15,642)		504		(/4,091)		850	
424		281		1,736		870	
16,795		16,795		67,181		60,680	
4,912		6,210		24,255		21,910	
4,578		-		4,578		-	
2,935		-		2,935		-	
20,556	\$	31,324	\$	46,796	\$	112,940	
(4,478)	\$	38,282	\$	118,313	\$	139,692	
	(25,034) 4,757 (3) (13,842) 424 16,795 4,912 4,578 2,935 20,556	(25,034)     \$       4,757     (3)       (13,842)     424       16,795     4,912       4,578     2,935       20,556     \$	(25,034)     \$     6,958       4,757     7,737       (3)     (3)       (13,842)     304       424     281       16,795     16,795       4,912     6,210       4,578     -       2,935     -       20,556     \$	$\begin{array}{c ccccccccccccccccccccccccccccccccccc$	$\begin{array}{c c c c c c c c c c c c c c c c c c c $	$\begin{array}{c c c c c c c c c c c c c c c c c c c $	

16



# Collegium Pharmaceutical, Inc. Reconciliation of GAAP Operating Expenses to Adjusted Operating Expenses (in thousands)

(unaudited)

	Three months ended December 31,					Years ended December 31,					
		2021		2020		2021		2020			
GAAP Operating expenses	\$	32,789		29,296		132,989		123,604			
Adjustments:											
Stock-based compensation		4,912		6,210		24,255		21,910			
Restructuring		4,578		-		4,578		<del>.</del>			
Litigation settlements		2,935		-		2,935		-			
Total adjustments		12,425		6,210		31,768		21,910			
Adjusted operating expenses	\$	20,364	\$	23,086	\$	101,221	\$	101,694			

1

